
Name: _____

Martin Luther King Jr.

d У O i k ı h m q f \mathbf{a} W a r е Х t d n р a q Х a r O f h d Χ a r i k k h g r C d е р е е r n m t h b t У r m a r С У

Find the following words in the puzzle. Words are hidden \rightarrow and \checkmark .

fair fight free king leader love march peace right walk



SOLUTION

Martin Luther King Jr.

i k h е a r е d n a f е g a k h g r r р a е h a m r С

Word directions and start points are formatted: (Direction, X, Y)

fair (E,7,5) fight (E,7,2) free (E,7,3) king (S,3,2) leader (\$,2,1) love (E,2,1) march (E,4,8) peace (E,2,7)


right (E,6,6) walk (S,4,3) Name: _____

Martin Luther King Jr.

S Н В Ε Q U Α L M R C Α Ε R G Α В 0 G O 0 S S Υ Н Ν R P Q M Н L R Τ S G Н V ı Z Τ Τ Ε S 0 Ρ R \circ V S Τ Τ E Р Р R Τ Α T F Ε F Α U W S Н Ρ F E R R В \Box F

Find the following words in the puzzle. Words are hidden \rightarrow and \checkmark .

BOYCOTT CIVIL RIGHTS EQUAL GEORGIA MARCH MINISTER
PEACEFUL
PROTEST
SCHOLAR
SPEECH




SOLUTION

Martin Luther King Jr.

S В U L R Q M Н Α Ε R G G Α Υ Ν Η Τ S R Н G Τ S Τ R Ε Ρ R Ε S Τ P Τ Τ Α T Ε Е R P Α F U S Ε P Е Η R

Word directions and start points are formatted: (Direction, X, Y)

BOYCOTT (S,1,1) CIVIL RIGHTS (E,1,4) EQUAL (E,7,1) GEORGIA (E,2,2) MARCH () MINISTER (S,7,1)
PEACEFUL (E,3,7)
PROTEST (E,4,6)
SCHOLAR (S,12,1)
SPEECH (E,1,8)



Download More MLK Activities

Looking for a way to teach your kids about Martin Luther King Jr. and the Civil Rights Movement? Look no further than our Martin Luther King Jr. Activity Pack! Jam-packed with age-appropriate activities, this pack is perfect for kids in preschool through 2nd grade.

Our parent led activities teaches history through core learning including math, STEM, literacy and more.

Your child will learn about peaceful protest, the power of unity, economic empowerment and fair and equal treatment based on his powerful last speech "I've Been to the Mountaintop."

We give you everything you need from easy step by step instructions to materials for every activity. Just print and go!

For instant download visit: https://goosegooseduck.com/lesson-plans